PROTEIN DATA BANK



Build your research team and use the tools of structural biology to make ground-breaking discoveries! Deposit your structures to the Protein Data Bank to further advances in biology and medicine! You have competition, so work fast and try not to get scooped!

the game.

Created by RCSB PDB (rcsb.org)

This work is licensed under the Creative Commons Attribution-NonCommercial 4.0 International License. To view a copy of this license, visit http://creativecommons.org/licenses/by-nc/4.0/ or send a letter to Creative Commons, PO Box 1866, Mountain View, CA 94042, USA.





Image: yeast RNA polymerase II elongation complex (PDB ID 1i6h) Source: pdb101.rcsb.org

Welcome to PDB50!

Every biological molecule has a shape. Scientists perform specialized experiments to visualize and record these molecular shapes at the atomic level, providing insight into the functions of these molecules, their roles in life processes, and how drugs and vaccines can be developed to target diseases. Since 1971, over 175,000 atomic structures of proteins and nucleic acids (DNA, RNA) have found their home at the Protein Data Bank (PDB), the single worldwide, open-access repository for three-dimensional structures of biological macromolecules. Every day, students, educators, and scientists use PDB content and tools free of charge to explore, understand, and advance the fields of biology and biomedicine.

This game celebrates the 50th anniversary of the PDB by giving players the opportunity to explore the process of structure discovery. Build your research team and use the tools of structural biology to make ground-breaking discoveries. Prepare samples and grow crystals. Use X-ray crystallography, electron microscopy, and NMR spectroscopy to collect the data necessary to complete a project and deposit a structure to the PDB. Then, move on to the next project...but keep an eye on the competition and try not to get scooped!

Explore the world of biology and biomedicine at the molecular level at wwpdb.org.

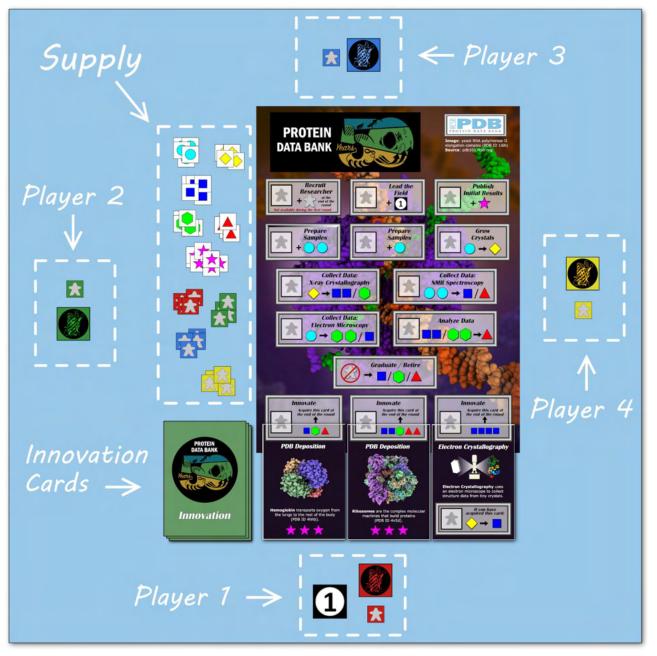
Game Contents

- 1 Game Board
- 32 Innovation cards (28 PDB Deposition cards + 4 Additional Action cards)
- 1 Leader token (1)
- 4 Principal Investigator markers
- 40 Researcher tokens (10 x 🔀 / 10 x 🛣 / 10 x 🛣 / 10 x 🖾
- 20 Sample tokens ()
- 20 Crystal tokens (�)
- 60 Data tokens (20 x / 20 x / 20 x ▲)
- 30 Achievement tokens (★)

Game Setup

- 1. Place the game board in the middle of the play area.
- 2. Shuffle all of the Innovation cards and place the deck face-down next to the board.
- 3. Draw three **Innovation** cards and place them on the three **Innovate** boxes along the bottom edge of the board. Each card should be placed face up and positioned such that the top edge of the card hides the red text box and completes an intact Action box.
- 4. Separate different token types (○ ◆ ● ▲ ★ 🔂 🔂 🔂 into piles next to the board. This area will be referred to as "Supply" hereafter.
- 5. Each player should select a Principal Investigator marker (red, green, blue, or yellow) and acquire one 🖾 Researcher token of the same color from Supply.

- 6. Select one player to start with the D Leader token. This can be done randomly or according to a criterion agreed upon by all players (*e.g.,* oldest player, player with the most publications, player who spent the longest time in graduate school, *etc.*)
- 7. Select one token of each Data type (■ ▲). From this group, the player to the right of the Leader selects and acquires the token of their choice. Then, the player to their right chooses and acquires one of the two remaining tokens. Finally, the player to their right (the player to the left of the Leader) acquires the remaining token.



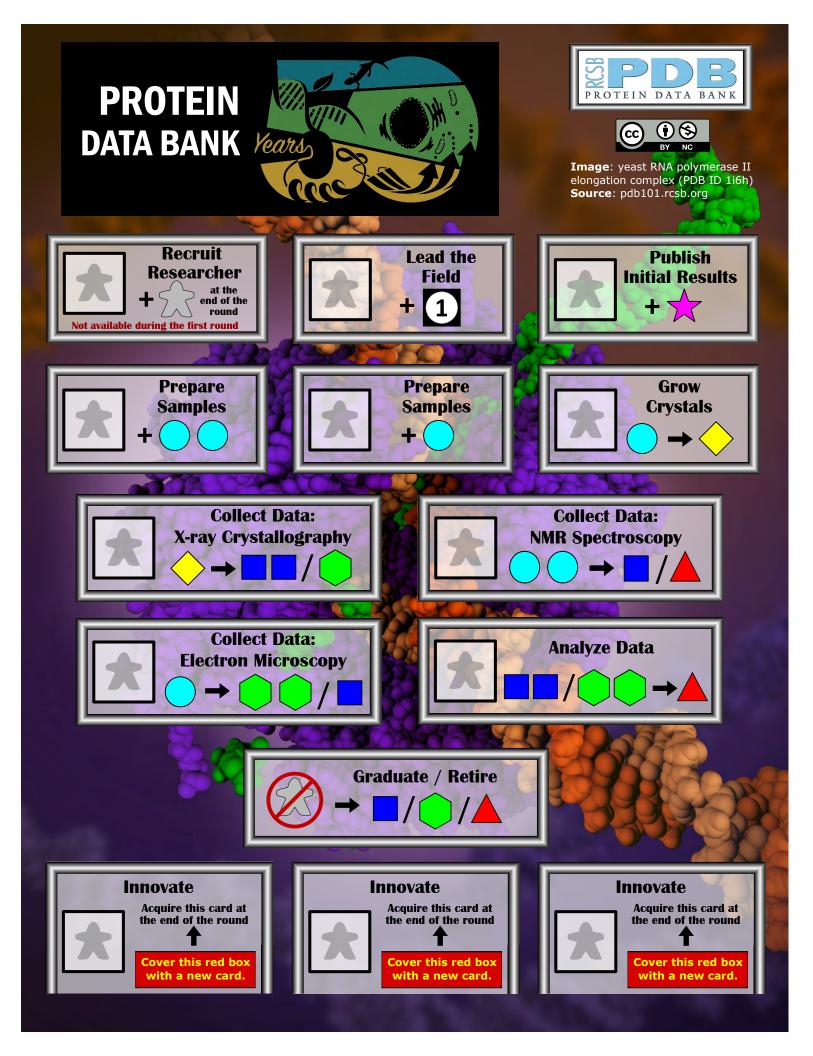
Initial Game Setup

Game Rules

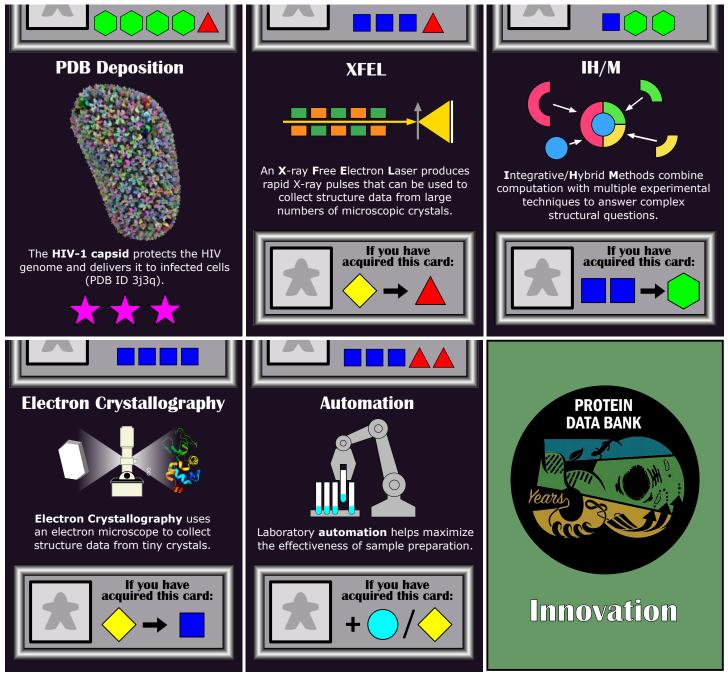
- 1. A game comprises multiple rounds. During each round, each player will take one or more turns.
- 2. At the beginning of a round, the player holding the \square Leader token takes the first turn.
- 3. After the Leader has taken the first turn, play proceeds to their left, with each player taking a turn (skipping players who are unable to take a turn) until no player can take additional turns. If any players have more than one Researcher token, several circuits of the players may be required to complete a round.
- On each turn, a player must place one (and only one) of their Researcher tokens on an Action box (marked by), either on the game board or on an Additional Action (Innovation) card they have acquired. Alternatively, the player may discard a Researcher token using the *Graduate / Retire* Action.
- 5. A player may not select an Action they are unable to perform (*i.e.*, a player cannot return to Supply a token they do not already possess).
- 6. When an Action box has been selected by placement of a Researcher token, the player who placed the token must then immediately perform the associated Action. There are two exceptions to this rule: Researcher tokens gained using the *Recruit Researcher* Action and Innovation cards claimed using an Innovate Action are not acquired until the current round has ended.
- 7. After a player has performed one Action, their turn is finished and play passes to the player on their left.
- 8. A player who has at least one un-played 🖾 Researcher token must take a turn.
- 9. A player who lacks any un-played 🖾 Researcher tokens cannot take a turn and is skipped.
- 10. A 🔯 Researcher token placed in an Action box remains there until the end of the round and cannot be used again until the next round.
- 11. During a round, a player cannot select an Action that has already been performed that round. The exception is the *Graduate / Retire* Action, which can be performed multiple times by any player during a round.
- 12. A player who needs to play a Researcher token but finds no open, usable Action boxes must perform the *Graduate / Retire* Action.
- 13. A player cannot perform the *Graduate / Retire* Action if doing so would leave them with a total of zero 🔂 Researcher tokens.
- 14. Tokens can be acquired from or returned to Supply only as part of an Action or as part of Game Setup.
- 15. When no player can take a turn, a round ends. All players collect their 🖾 Researcher tokens and acquire any **Innovation** cards that have been claimed during the round, and new **Innovation** cards are drawn and placed on open **Innovate** Action boxes. A new round then begins, starting with the player who has the 🖸 Leader token.
- 16. Endgame. A game ends at the conclusion of a round during which any player reaches 12 or more ★ Achievement. The winner is the player with the most ★ Achievement at the end of the game. The winner may not necessarily be the player who triggered the endgame. Ties are won by the player with the most total Data (=+++) tokens.

Action Descriptions

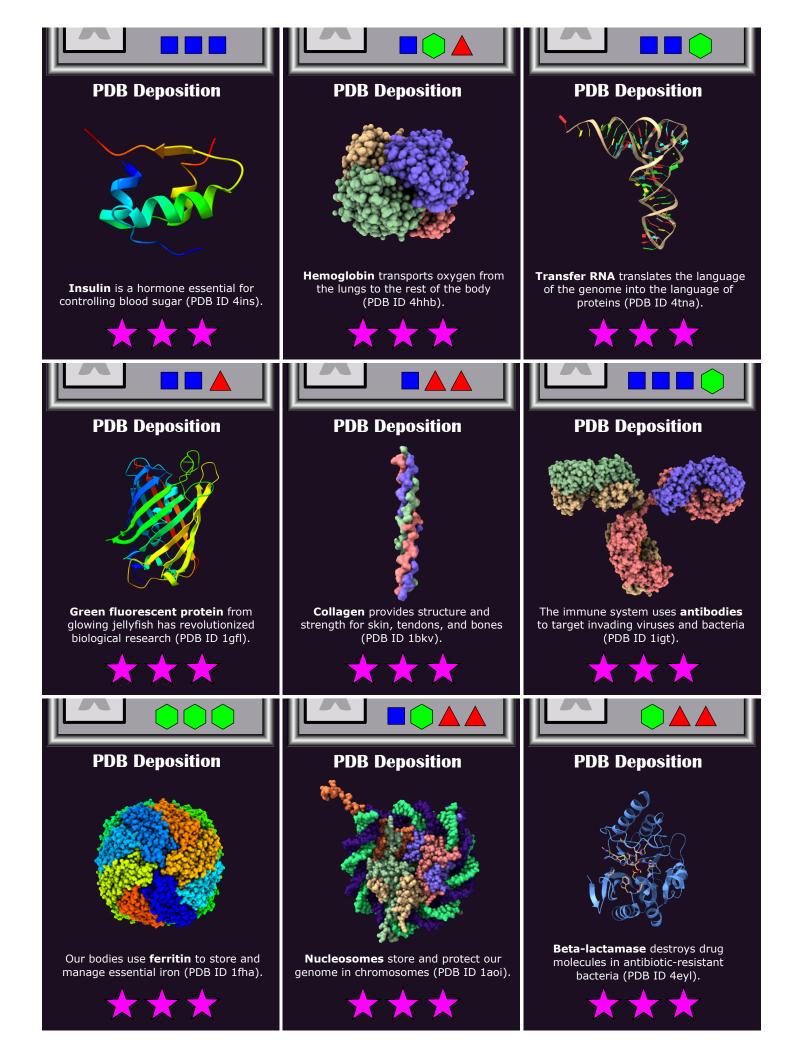
- **Recruit Researcher.** Obtain a Researcher token of your color from Supply and place it on the **Recruit Researcher** Action box. You will collect both this token and the placed token at the end of the round. **NOTE:** the **Recruit Researcher** Action cannot be performed during the first round of a game.
- Lead the Field. Acquire the 🖸 Leader token from the player who has it. You will take the first turn next round and will retain the 🖸 Leader token until another player selects this Action.
- **Publish Initial Results.** Acquire an ***** Achievement token from Supply.
- **Prepare Samples.** Acquire either one or two Sample tokens from Supply, depending on which of the two **Prep Samples** Actions has been selected.
- *Grow Crystals*. Return one Sample token to Supply and acquire one ◇ Crystal token from Supply in exchange.
- **Collect Data: X-ray Crystallography.** Return one ◇ Crystal token to Supply and acquire either two Data tokens OR one Data token from Supply in exchange.
- **Collect Data: NMR Spectroscopy.** Return two Sample tokens to Supply and acquire either one Data token OR one ▲ Data token from Supply in exchange.
- **Collect Data: Electron Microscopy.** Return one Sample token to Supply and acquire either two Data tokens OR one Data token from Supply in exchange.
- *Analyze Data*. Return either two Data tokens OR two Data tokens to Supply and acquire one ▲ Data token from Supply in exchange.
- Graduate / Retire. Return a Researcher token to Supply and acquire one Data token (either ■, ●, OR ▲) from Supply in exchange. The returned Researcher will not be collected by the player at the end of the round.
- Innovate. There are three Innovate Actions, each with an Innovation card on it. Upon selecting an Innovate Action, return to Supply all the Data tokens shown in the Action box. The claimed Innovation card and the placed Researcher token will remain on the board until the end of the round, at which point they are acquired and a replacement card drawn.
 - **PDB Deposition** cards are worth $\star \star \star$ (three) Achievement.
 - Additional Action cards provide an additional Action option to the player who has acquired them:
 - *Automation.* Acquire either a Sample token OR a ◇ Crystal token from Supply.
 - *Electron Crystallography.* Return one <a> Crystal token to Supply and acquire one <a> Data token from Supply in exchange.
 - *IH/M.* Return two Data tokens to Supply and acquire one Data token from Supply in exchange.
 - *XFEL.* Return one <a> Crystal token to Supply and acquire one <a> Data token from Supply in exchange.

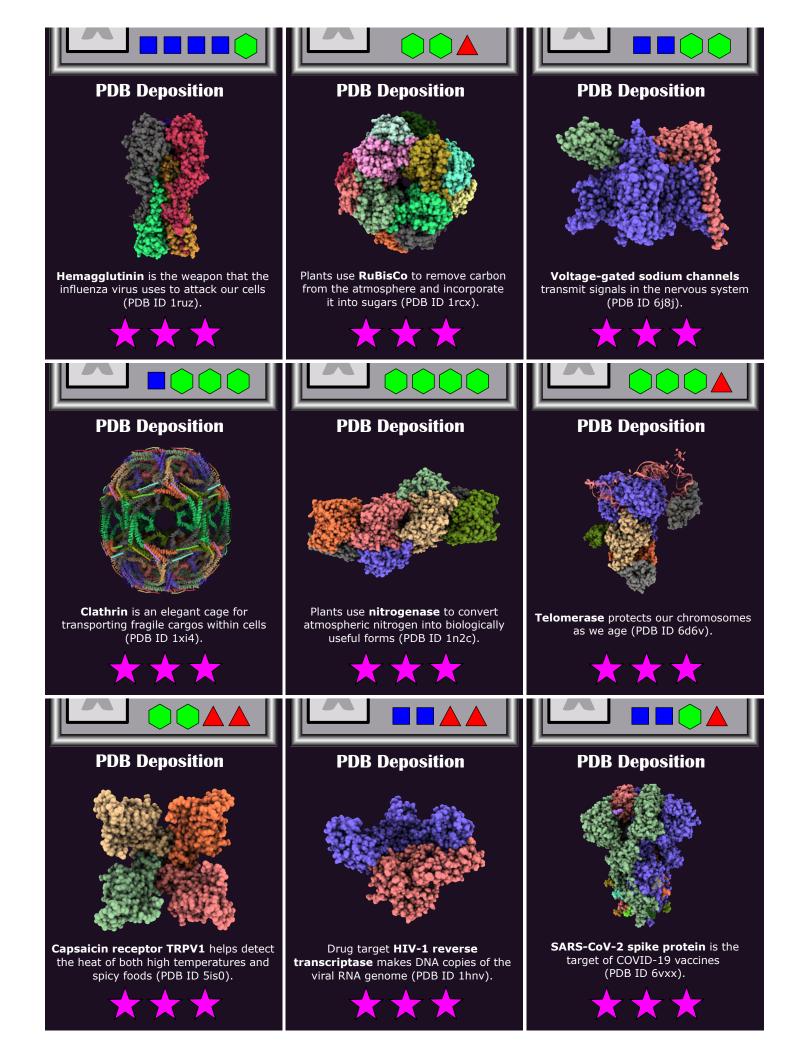


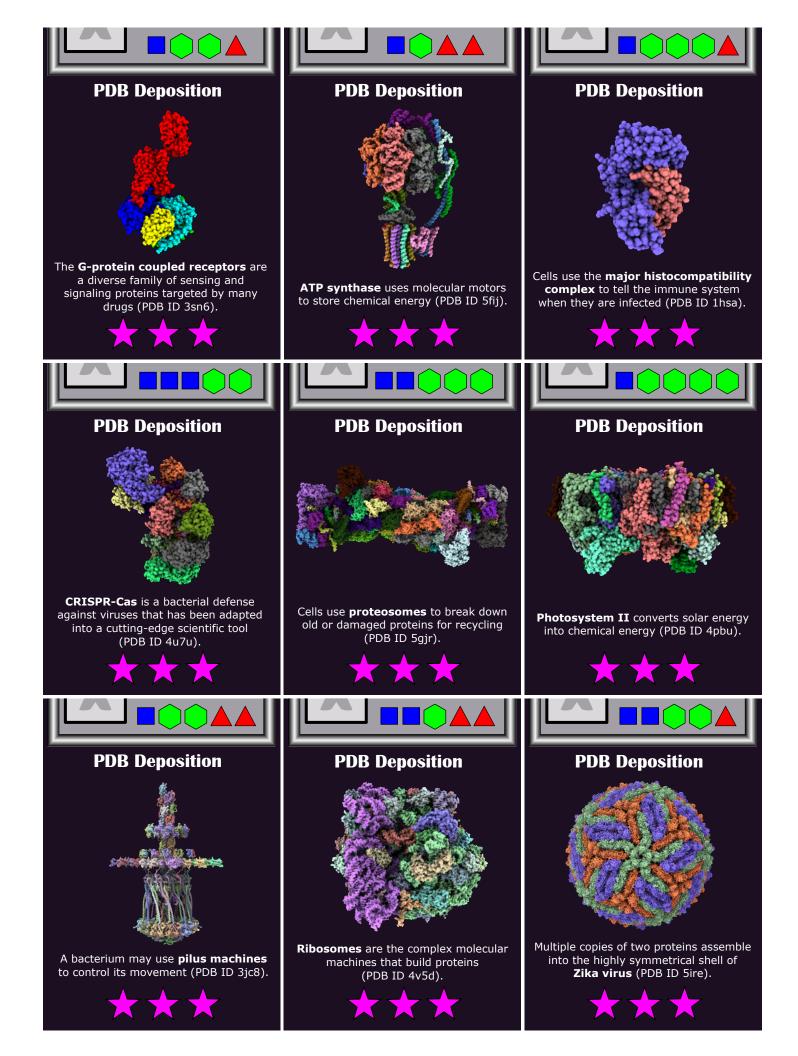
Cards



(CARD BACK)







Tokens

